Technical sheet :

## **MHT 790 ST5**





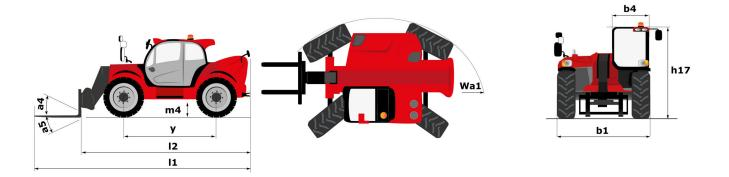
	WITT	790 515 Cleated Oli Ma
Capacities		Im
Max. capacity		19
Load centre of gravity	с	1
Max. lifting height		22
Max. outreach		12
Weight and dimensions		
Overall length	11	
Unladen weight (with forks)		29
Ground clearance	m4	1
Wheelbase	у	9
Length to face of forks	12	17
Overall width	b1	8
Overall height	h17	8
Overall cab width	b4	3
Tilt-down angle	a5	1
Tilt-up angle	a4	
External turning radius (over tyres)	Wa1	16
Forks length / width / section	l/e/s	47 in x
Wheels		
Number of front wheels / rear wheels		
Drive wheels (front / rear)		
Steering mode		2 wheel steer, 4 w
Engine		
Engine brand		Ya
Engine norm		Stage
Engine model		4TN107
Number of cylinders / Capacity of cylinders		4 -
I.C. Engine power rating / Power (kW)		143 H
Max. torque / Engine rotation		602 Nm
Engine cooling system		١
Battery / Batteries capacity		12 V
Transmission		
Transmission type		Hyd
Number of gears (forward / reverse)		
Max. travel speed		22
Parking brake		Automatic neg
Service brake	0	Dil-immersed multi-discs
Hydraulics		
Hydraulic pump type		Load se
Hydraulic flow - Pressure		185 l/m
Tank capacities		
Engine oil		3
Hydraulic oil		40
Fuel tank		44
Diesel Exhaust fluid (AdBlue® type)		51
Miscellaneous		
Safety cab homologation		ROPS - FOP
Controle		

Controls

MHT 790 ST5 - Created on March 8, 2022 at 5:20:02 PM UTC

	Imperial
	19842 lb
	24 in
	22 ft 4 in
	12 ft 2 in
	21 ft
	29013 lb
ļ.	1 ft 5 in
	9 ft 5 in
	17 ft 1 in
	8 ft 1 in
7	8 ft 2 in
	3 ft 1 in
;	125 °
	12 °
1	16 ft 1 in
/ s	47 in x 8 in / 2 in
	2/2
	2/2
	2 wheel steer, 4 wheel steer, Crab mode
	Yanmar
	Stage V / Tier 4
	4TN107FHT-5SMUF
	4 - 279 in³
	143 Hp / 105 kW
	602 Nm@1500 rpm
	Water
	12 V / 180 Ah
	Hydrostatic
	2/2
	22 mi/h
	Automatic negative parking brake
	Oil-immersed multi-discs braking on front & rear axles
	Load sensing pump
	185 l/min - 3916 PSI
	3 US gal
	40 US gal
	44 US gal
	5 US gal
	ROPS - FOPS cab (level 2)
	JSM

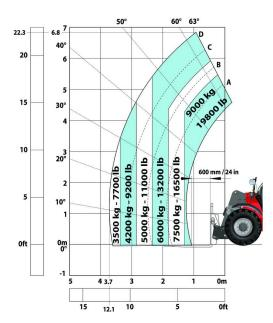
## MHT 790 ST5 - Dimensional drawing

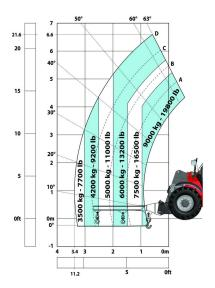


MHT 790 ST5 - Load chart

Machine on tyres with forks LC 600 mm (Imperial)

Machine on tyres with 3-hook jib 9000 kg (Imperial)

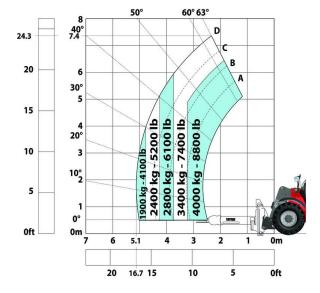




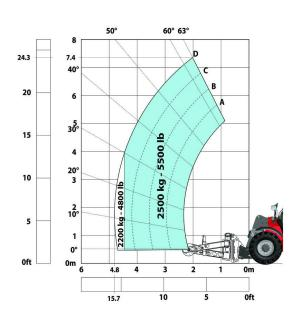
## Machine on tyres with winch 9000 kg (Imperial)

MHT 790 ST5

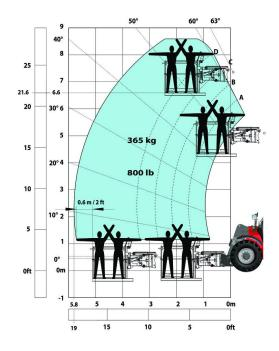
Machine on tyres with cylinder handler CH 4 (Imperial)



Machine on tyres with tyre handler TH 49 (Imperial)









Siège Social 430 rue de l'Aubinière - 44150 Ancenis Cedex - France Tel: +33(0)2 40 09 10 11 - Fax: +33 (0)2 40 09 10 97 www.manitou.com



This brochure describes versions and configuration options for Manitou products which may be fitted with different equipment. The equipment described in this brochure may be standard, optional or not available depending on version. Manitou reserves the right to change the specifications shown and described at any time and without prior warning. The manufacturer is not liable for the specifications given. For more information, contact your Manitou dealer. Non-contractual document. Product descriptions may differ from actual products. List of specifications is not comprehensive. The logos and visual identity of the company are the property of Manitou and may not be used without authorisation. All rights reserved. The photos and diagrams contained in thisbrochure are provided for information only.

MANITOU BF SA - Limited company with board of directors - Share capital: 39,668,399 euros - 857 802 508 RCS Nantes